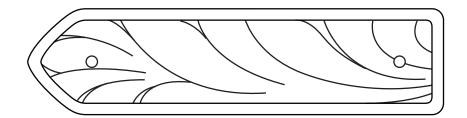
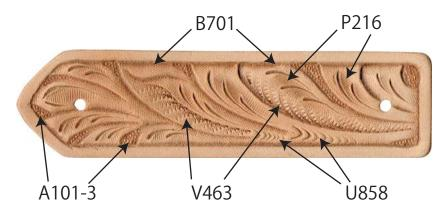

## LC Original Tooling Pattern Template (for Bag Keychain Kit)







https://leathercrafttools.com/ **□** info@leathercrafttools.com.

## (NOTICE)

If you're going to carve dyed leather(e.g. LC Leather Side Standard Black, LC Premium Dyed Leather), you will have difficulty soaking leather with a damped sponge because dyed leather has water repellency. In this case, it is good idea to soak leather in a water bowl till water sinks all the way into leather fibers. (It will take about 20 minutes.) **JeatherCraftTools.com** 

And then, place it on your workbench and start carving when it begins to dry.